
GRISWOLD SCOUT RESERVATION



'THE LAND MADE FOR SCOUTING" LEADER MANUAL SUMMER CAMP 2024

Last Updated- 1/29/2024

DANIEL WEBSTER COUNCIL, BSA 1500 BODWELL RD MANCHESTER, NH 03109 www.nhscouting.org



GRISWOLD SCOUT RESERVATION 254 GRISWOLD LANE GILMANTON IRONWORKS, NH 03837

MISSION STATEMENT

The Mission of the Boy Scouts of America is to prepare young people to make ethical and moral choices over their lifetimes by instilling in them the values of the Scout Oath and Scout Law.

AIMS OF SCOUTING

<u>Character Development</u> Learning and growing from the ups and downs of daily camp life. <u>Participating Citizenship</u> Flag ceremonies, respect for others, learning one's 'place' in it all. <u>Personal Fitness</u> Growing physically, mentally, socially, emotionally, and spiritually

SCOUTING METHODS

Ideals Living w/ unshakeable, timeless values!

Patrol & Troop Method Learning how to function as a team

<u>Outdoors</u> Learning difference of needs & wants

Advancement Recognition for 'deeds done right' Adult Association Learning from same & different styles

Personal Growth Being challenged at every age level

<u>Leadership</u> Being responsible 24/7, 365 days a year

<u>Uniform</u> Walking the walk; not just the tal

For Registrations, Payments, and Billing (Business Paperwork):

For Medical Paperwork/Forms, etc.:

gsr.medical@dwcamping.org

For Program Related Questions:

Hidden Valley Program: program.valley@dwccamping.org

For All Other Questions: Drew Rydlewski, Reservation Director <u>drew.rydlewski@dwccamping.org</u> 917-209-5760

Griswold Scout Reservation: Reservation Support Services (June 12 – Aug. 24) 603-364-2900 (main line) [NOTE: Phones are not actively answered Saturday 11am until Sunday 1pm.]

2 2024 LEADER'S GUIDE GSR - DWC

WEEK OF CAMP	CAMPS	DAT ES	PRE-CAMP MEETING
WEEK ONE	HV & NYLT*	06/23- 06/29	Mon., June 10, 2024
WEEK TWO	Hidden Valley	06/30 - 07/06	Mon., June 17, 2024
WEEK THREE	Hidden Valley	07/07 _ 07/13	Mon., June 24, 2024
WEEK FOUR	Hidden Valley	07/14 - 07/20	Mon, July 1, 2024
WEEK FIVE	Hidden Valley	07/21 - 07/27	Mon., July 08, 2024
WEEK SIX	Hidden Valley	07/28 - 08/03	Mon., July 15, 2024
WEEK SEVEN	Hidden Valley	08/04 - 08/10	Mon., July 22, 2024
WEEK EIGHT	Hidden Valley	08/11 - 08/17	Mon., July 29, 2024

PRE-CAMP MEETINGS WILL BE HELD ON ZOOM. ACCESS LINKS CAN BE FOUND ON THE COUNCIL WEBSITE.

Links will not be sent via email. Check-in begins at 6:50pm.







PRE-CAMP MEETINGS WILL BE HELD ON ZOOM. ACCESS LINKS CAN BE FOUND ON THE COUNCIL WEBSITE. Links will not be sent via email. Check-in begins at 6:50pm.

Adults will handle administrative matters in a separate, simultaneous breakout. The SPL & Adult Pre-Camp Meetings will be simultaneous and **cannot** be attended by the same person / people.

PAYMENT DETAILS

A \$100 per camper deposit is required to hold your spot & start registering advancement selections. To qualify for the Early Bird Rate, deposits must be paid *by March 31, 2024*. Payments must be online via the registration system. Early Rate will apply to AOL scouts that cross over past the Early Bird date. All payments will be paid by May 31, 2024

Payments are made payable to Daniel Webster Council, BSA, 1500 Bodwell Road, Manchester, NH 03109.

2024 Camp Scholarship Form

The Daniel Webster Council wants to be sure every youth has the opportunity to participate in a summer camping experience. Families with a demonstrated need for financial assistance should complete this form to make an application for Camp Scholarship assistance.

Please fill out a separate form for each scout you are applying for.

ONLY Forms received by March 15th, 2024, will be considered for Camp Scholarship funds.

All decisions will be made and reported to applicants by March 25th, 2024, in order for families and units to make attendance decisions.

Camp Scholarships will not exceed 50% of the fully discounted cost of camp. Family and Unit support are expected.

FEES & DATES

REFUNDS

Deposits are non-refundable. The balance of a registration fee will be refunded after August 31, 2024, provided one of the following conditions is met: (1) The Daniel Webster Council Program Department is notified in writing of a camper cancellation at least two weeks prior to scheduled arrival; (2) In cases of injury or illness within two weeks of scheduled arrival, a letter from a healthcare provider (MD, DO, PA, or nurse practitioner) is provided with the refund request. Refunds for chartered troop resident camper cancellations will be made to the troop. Troops are responsible for paying the full registration fees for no-shows unless the refund conditions above have been met. Deposits are non-refundable, even when two weeks cancellation notice is provided. In the event the entire troop cancels its reservation, site fees are non-refundable. No refunds will be given for campers or Scouts who leave camp after arrival for behavior issues, illness, or injury All space is available on a first-come, first-served basis for those paid in full. Fees are transferable to another camper.

ADULT LEADERSHIP & FEES

1-14 Scouts = Two free leaders

15-21 Scouts = Three free leaders

Over 22 Scouts = Four free leaders

Additional Adults or after FOUR FREE = \$285

Adult leadership coverage at GSR is defined and charged as follows:

Full Time Leaders: Adults who remain in camp for the entire week of camp; this does include one full week of two or more rotating leaders. Ex. Leader A arrives with the unit on Sunday and stays until Tuesday 10am, while Leader B arrives Tuesday at 10am and completes the week.

Additional Leaders: Adults whose attendance is 'above and beyond' the required/recommended ratio of adults attending camp with their unit.

Linked Unit Leaders: Adults who are attending camp with linked units will receive 4 free adult leaders (2 for a G unit and 2 for a B Unit). Please request to be placed with your linked unit or separated for campsite assignments.

GSR's camp staff is eager to assist in executing your program and tending to your unit's needs. Commissioners are available to guide and assist you, instructors to provide programs, food service staff help to make sure you are fed adequately and support staff to help make your stay an easy one.

BEFORE CAMP

- Read Leaders' Guide thoroughly. Be aware of its content. Share and discuss regularly with your Senior Patrol Leader (SPL) or Crew President and supporting adult leaders.
- Familiarize your Troop / Crew with the camp, its current offerings, and policies.
- Meet with your youth. Learn their desires for advancement; empower the SPL / President to solicit program interests (both new & old); guide all to make decisions which meet their age-appropriate needs.
- Assist Summer Camp Coordinator in updating families about summer camp. Communicate all offerings.
- Gather individual program choices from youth and submit them to your Camp Coordinator by the end of March.
- Make certain your Camp Coordinator submits paperwork to camp before March 31. Keep Unit copies.
- Assist with gathering Scout & Adult's medical forms. Submit to Camp Coordinator and make certain these are inputted into the medical form system by **May 31**. Keep (and bring) a copy of the original medical form from your Units' records.
- Assist Camp Coordinator w/ payments online according to the payment schedule.
- Alert and discuss any food allergies/concerns with the camp's leadership / Food Service by May 31st.
- Review Check In / Check Out Procedures with your youth's parents.
- Finalize each youth's payment to the Unit's camp account by May 31st. Checks will not be accepted, and payment must be done via the registration system.
- Attend with your SPL / President the Pre-Camp Program Planning Meeting 13 days prior to arrival at camp via Zoom.
- Attend as many DWC Camp Director Chats as possible to stay up to date on all things camp!

DURING CAMP

- Please arrive during the scheduled time indicated by the Camp Leadership during your Pre-Camp meeting. You may bring one vehicle (with trailer) to/from your campsite once from the times of <u>9am</u> to <u>11am</u>, if desired. <u>There will not be any staff, facilities, or programs offered during this time</u>. Trailers may remain on site for the week.
- Meet with your assigned tour guide when your unit has completely arrived to confirm roster, collect needed information, **check in all youth and adult medications with our medical team**, and receive your week's wristbands.
- Frequently meet with your Commissioner who is your liaison for any site needs, equipment available and new program opportunities. Allow/invite your Commissioner to assist your Unit throughout the week.
- Consult the Program Director with any program needs or questions.
- Review with your SPL and Unit all the health, safety and sanitation requirements at camp, fireguard plan and chart, troop bulletin board, emergencies in camp, Trading Post and feeding procedures. Consult your Commissioner with any questions.
- See that Scouts/Venturers are getting program advancement, Patrol/Troop/Crew activities, individual time, and camp wide events at age-appropriate levels.
- Empower the SPL/President to enact and utilize a Duty Roster for the week.
- Attend Leader Meetings. Check with your Commissioner for times and locations.

5 2024 LEADER'S GUIDE GSR - DWC

- Close your camp experience by following the Check-Out Procedures Sheet.
- Complete a camp evaluation or survey prior to leaving camp.
- Be sure all medications are picked up for your Unit before departure.
- Be certain at least two adults remain in camp until all Scouts/Venturers have been picked up on Saturday.

Two registered adult leaders 21 years of age or over are required at all Scouting activities, including meetings. There must be a registered female adult leader 21 years of age or over in every unit serving females. A registered female adult leader 21 years of age or over must be present for any activity involving female youth. Notwithstanding the minimum leader requirements, age- and program-appropriate supervision must always be provided. All adults accompanying a Scouting unit who are present at the activity for 72 total hours or more must be registered as leaders.

Griswold Scout Reservation is excited to welcome Scouts BSA Linked Troops. All youth who attend a summer program at GSR must be a registered member of a Troop, no exceptions. Crossover Arrow of Light Scouts must be registered with their new Troop before arrival of summer camp. Parents should check with their Scoutmaster for confirmation. We hope the following information will address anticipated questions or concerns.

LINKED TROOPS

A linked troop is chartered by the same charter organization. All Linked Troops will be served as one individual unit. This means that a Linked Troop will have **one** registration through the system **if they wish to be placed in the same campsite**, one roster, and one payment. This decision was made with the hope of supporting the linked committee that would be responsible for registration, payment, etc. All Youth Protection Guidelines stay in place. This would mean that a Linked Troop with 10 girls and 10 boys would need a minimum of 4 adults.

ADULT REQUIREMENTS FOR LINKED TROOPS

After conferring with the National Boy Scouts of America Program Department the following policy has been established. All Linked Troops must provide a minimum of four registered adults over the age of 21 with one of those adults being a registered female leader.

SCOUTS BSA – G TROOPS

All Scouts BSA G Troops will be welcomed in the same way as any other Scouts BSA Troop at GSR as it pertains to registration, advancement, etc. G Troops will likely share campsites with other G Troops. All latrines and campsite accommodations have been adjusted to meet this need. All latrines and showers are single stall and lockable. All Youth Protection Guidelines should be monitored and enforced by adult leadership within the campsite.

ADULT REQUIREMENTS FOR G TROOPS

All G Troops will be required to provide a minimum of two registered adults over the age of 21, with one of those adults being a registered female leader.

APPROPRIATE SWIMMING ATTIRE

Swimsuits should be comfortable, functional, and modest. For males, swim trunks or board shorts are appropriate. Modest tankinis or one-piece swimsuits for females. Inappropriate swimwear includes swim briefs or swim bottoms short enough to allow exposure and bikinis.

TO RESERVE A WEEK AT GSR

Please follow the directions below for reserving your week at GSR.

- The 2024 Online Camp Registration reserves a spot for your unit in camp and a detailed roster of your unit
- •Your unit's campsite will be assigned based on linked status, unit size, and week size.

CAMPSITE SELECTION

GSR will make every reasonable effort to ensure that campsites are assigned appropriately by the following criteria: linked status, unit size, and week size. Units will be notified of their campsite at the Pre-Camp Meeting. GSR reserves the option to relocate units according to the capacity of the campsite/camp and the size of the unit to meet the health and safety of all campers and staff.

REGISTRATION DEADLINES

The following deadlines will not change based on the system update. These will be maintained regardless of system implementation, please plan accordingly.

- March 31, 2024 \$100 deposit per Scout is due online only.
 - o Once payment has been received registration for badges will be available.
 - o As you become aware of youth/adult commitments please update your roster accordingly.
 - o Should you miss this deadline for any reason the early bird discount will not be applied.
- May 31, 2024 Final Payments Due

PAYMENTS AND UNIT PAPERWORK

It is highly recommended that all copies of paperwork and receipts are held on to by the Summer Camp Coordinator, Unit Leader, or in Camp Leader. Online payments are available for your convenience.

UNIT ACCOUNTS & PAYMENTS

It is expected that your Unit account will be paid in full by May 31st. This can be accomplished in 2 ways only:

- Make a unit payment in full through the online registration system
- Make individual payments by the parents in full through the online registration system

[Note: Future reservations, advancement records and leader recognition will be available only after this reconciliation. Units owing money due to damages and or lost camp equipment must make final payment by Saturday before departure. We suggest each Unit bring the necessary means to make necessary payments. Over-payments will be refunded through the Council Service Center.]

Medical Forms and Information

Please plan to have all medical forms submitted no later than May 31st for all adults and campers attending camp. All forms must be submitteed online.

Forms mailed in will not be accepted. DO NOT MAIL HARD COPIES.

As per standard Unit procedures, Unit leadership should maintain hard copies with them during any outing. Scouts registering individually as Provisionals, CIT's, High Adventure participants, etc., must follow the same procedures as all Units.

TELEPHONE & MESSAGES

If we receive an incoming call at our Griswold Communications Center, a message will be placed in your unit's mailbox. In the case of an emergency, the message will be hand delivered. The main camp lines are for emergency or business use, only. Please discourage your Scout's parents from the need for updates. "No news is good news" works best! Please help us preserve the 'total immersion experience' by eliminating the need for contact with family members while in camp.

Emergency Phone Number

Hidden Valley Scout Camp: 603-364-2900

CELL PHONES

With the new day and age, GSR Leadership recognizes the necessity of pre-approved use of cellular devices. We ask that cellular devices are used by youth in approved settings such as appropriate research for merit badges and digital merit badge pamphlets. YPT must still be in effect with cellular devices and remain out and away from bathrooms, changing houses, and shower houses. Any violation of this will result in a conversation with GSR Leadership as well as immediate dismissal from GSR.

Adults may use their cellular devices, however, out of sight out of mind is a great mantra. We appreciate your dedication to the program, taking time off from work, and taking time out of your lives, however, we are in the wilderness of GSR and want to maintain the camp experience for all.

Staff will be on their cellular devices to update daily advancements for your unit. If it is noticed, heard of, or a blatant issue, please follow up with a conversation to their area director or program director. Please do not address the staff member directly, especially in the middle of the session.

WI-FI FOR ADULT LEADERS

Adult Leaders will find Wi-Fi available in various locations around camp. Leaders are responsible for providing their own computer/device to access the Wi-Fi service. Like the cell phone and smoking policies, Wi-Fi usage is not for Scout usage unless approved by the prior mentioned Cellular Device Policy. When possible, please use the internet in a way which will least interfere / distract other activities.

ADULT LEADER ACCOMMODATIONS

Adult leaders are encouraged to do any business work in the Bell Administration Building. Couches, work spaces, outlets, and Wi-Fi are available in this space. Please keep the space neat, and be respectful to other adult leaders using the space. Anyone in need of electricity for medical devices such as CPAP machines must notify camp leadership in advance so accomodations can be properly met.

MAILBOXES

Units may receive various packages and/or mail throughout the week. Units can pick up any mail or packages at the Hidden Valley Administration Building.

PROHIBITED ITEMS

- Alcohol possession (internal or external)
- Firearms, weapons, or un-Scout-like devices
- Fireworks, loud noisemakers, canons, etc.
- Drugs / Medications (not from Camp Nurse)
- Unauthorized generators
- Unauthorized vehicles of any kind
- Unauthorized bikes (or bikes w/o safety gear)

- Firewood not collected or provided at camp
- Chainsaws
 Lin Scout II
- Un-Scout-like logos, slogans, designs, etc.
- Pets
- Open-Toed Footwear
- Obscene & Questionable material/photographs. This includes anything viewed on a personal electronic device

STOVES, LANTERNS & FUELS

Due to the potential danger involving storage of fuels used in camping lanterns/stoves, you must plan with your Commissioner to store fuels in a safe place. Heat-producing lanterns may never be hung in tents. Fuel of any kind must be declared to the commissioners. Both lanterns and stoves must be used under adult supervision. **PLEASE: NO FLAMES IN TENTS. NO EXCEPTIONS.**

WILD ANIMALS AT GSR

Griswold Scout Reservation is a 3,500-acre wilderness area that is the home of many wild animals from chipmunks to fisher cats to black bears. To maintain safety for all, we mandate all campers/leaders observe these guidelines:

- No food in tents at any time
- Please use the 'Greenlie' for storage of food items
- Be careful of smellable such as deodorants and soaps
- Never feed animals or leave food for them
- Any abnormally acting animal should be reported to the Administration Building immediately.
- Keep away from such animals regardless of their size.

FIREWOOD

No firewood may be brought onto GSR property from off site. Please help control invasive species!

HEALTH & SAFETY

Our Commissioner Staff will provide training and supplies for the purposes of keeping your campsite and shared camp facilities (e.g.: shower houses, etc.) clean. Also, each campsite will be monitored daily for health & safety trends and upkeep.

TRASH CANS & PICKUP

HELP KEEP OUR CAMP CLEAN. A trash can is provided by each campsite sign. Please leave it by the road so it can be emptied by the Commissioner Staff. This will also keep animals from coming into your campsite. Trash is picked up after dinner each day. Trash cans are also located throughout camp. Please don't litter!

LATRINES

Every campsite on the reservation has a latrine. Each latrine has multiple, individual locking stalls for toilets, as well as a urinal. Every latrine has a wash basin for washing hands only. A spigot is also attached. It is the unit's responsibility to keep the latrine clean. Various cleaning supplies will be found at your unit's latrine. Please contact your Commissioner with questions or concerns.

SHOWERS

Hidden Valley Shower Facilities North Shower house (Near Campsite Saco) South Shower house (Near Campsite Buley)

Please be good to our Shower Houses. Always leave things "better than you found it." In addition to each person doing their part, a duty roster will be issued in camp assigning Units their turn to clean shower houses and other central facilities (e.g.: Visitor's and Dining Hall bathrooms and Shooting Sports latrine, etc.). A Scout is clean! Do your best!

From dinner dismissal to 10pm, we will have adult leaders stationed at each shower house to ensure YPT is followed. A duty roster will be presented during Sunday for all adults to sign up for a spot. Many hands make light work.

FOOTWEAR

Bare feet are only allowed in your tent, the shower and at one of the waterfronts. <u>Everywhere else: YOU MUST WEAR</u> <u>CLOSED-TOED SHOES!</u> This includes walking from the Main Waterfront across the parking lot to the Visitor's Bathroom!

SMOKING

Per New Hampshire State Law and BSA National Policy, smoking is reserved for adults aged **21** and older, only. <u>Smoking may never be within sight, smell, or knowledge of an under-18-year-old</u>. This includes e-cigarettes and vaping, as well. Designated smoking areas will be assigned in camp. Smoking may never take place in a building or tent.

SCOUTS AND ADULT LEADERS WITH DISABILITIES

Any special accommodation request must be made in writing by May 31st to GSR Leadership. GSR will do its best to assist but can make no guarantees.

ARE YOU & YOUR SCOUTS IN SHAPE?

Each day's program demands extensive walking over very, very hilly terrain. You will be required to pack gear to your campsite. Very limited vehicle transportation will be available for certain program activities, however anyone attending camp should be prepared to walk to any and all programs. Any exception to this policy must be discussed and authorized by the Reservation Director in writing by May 31st.

LOST & FOUND

PLEASE LABEL ALL OF YOUR GEAR WITH NAME AND TROOP NUMBER. GSR or DWC is not responsible for lost or stolen items. During the summer, GSR collects clothing items as well as valuable items at the Hidden Valley Administration Building. When the summer ends, items are donated or disposed of immediately. Please ensure your Scouts are not missing anything prior to dismissal!

BUDDY SYSTEM

We always use the Buddy System at GSR. This is a great chance to make new friends and stay safe, too! Please encourage all scouts to use this system at all times, especially when traveling to areas such as Chase Waterfront or the STEM pavilion.

FISHING LICENSES

All bodies of water at GSR are subject to New Hampshire rules and laws regulating fishing. Anyone wishing to fish who is 16 years of age and older is required to possess a NH Fishing License. Licenses are NOT available at camp.

PROMOTIONAL PHOTOS

We are always taking photos and film throughout the summer season for camp promotional purposes. If you or any members of your unit have objections or privacy concerns, please make sure to indicate this on the Medical Forms Consent Page (Part A) and notify the Camp Leadership so we can honor your/their wishes. Also, if your unit is willing to share any pictures it takes, we would love to have a copy of them! We're always looking for pictures that capture our Staff in action...or to add to our promotional materials! Thank you!

BIKES

Bicycles, unless a part of a designated GSR program, may not be used for transportation. Most terrain at GSR is not suitable for bikes of any sort and pose a possibility for significant injury. Please check with Camp Leadership prior to the Pre-Camp Meeting if you wish to bring a bike.

DAMAGE, GRAFFITI & VANDALISM

In case of damage, notify the Camp/Reservation Director immediately. There is to be no defacement or unauthorized alteration of buildings, picnic tables, tents, trees or any other structures and equipment in camp. For example, the replacement cost for just a canvas tent could be as high as \$850. Such vandalism will be charged as needed to the unit(s) involved and must be paid before departure. There should be absolutely no cutting or damage of trees.

COMMISSIONER SERVICE

Every unit has their own commissioner! Get to know them! Your commissioner is your 'host' and link to information at camp. Use them to seek advice, and assistance while at camp. Your commissioner will pay daily visits to your campsite, ensuring health and safety! Feel free to ask them any questions, they are extremely knowledgeable!

QUARTERMASTER STORE & SUPPLIES

The Commissioner Service will provide you a list of items available at the Quartermaster Store. Toilet paper may also be obtained from your Commissioner or the Dining Hall Director. Other cleaning supplies, American Flags, brooms, axes, saws, service project tools, Dutch Ovens, etc. are available from your Commissioner. All unused supplies and loaned equipment must be returned by Friday. Please also see the Unit Packing List for suggested items to bring from home. Find a Commissioner before/after every meal, before/after every adult or SPL meeting or by having the Administration Building call him on his/her radio!

UNIT PHOTOS

New for 2024 GSR will be working with a professional photographer for our Troop Photos and information will be provided at the Pre Camp meeting.

UNIT & PATROL FLAGS

Don't forget to bring your unit flag to camp! Your Troop/Crew will assemble behind your unit flag daily on the parade field. And don't forget your Patrol Flags! Always use the Patrol Method! Since you brought them, don't forget to bring them back! These can be stored in the troop flag posts located in front of Gilbert Hall.

PARKING & VEHICLES IN CAMP

Carpooling is highly encouraged! All vehicles must remain on main roads and park in designated areas. Do not block or park alongside roadways. The speed limit on camp roads is <u>15 mph</u>. Campers under age 18 are not permitted to drive other youth or adults. Only authorized vehicles (one per unit) will be permitted to campsites on Sunday arrival, and must be removed from the campsite by dinner. Any personal vehicles staying at camp overnight can be parked in the Ecology parking lot, or elsewhere as designated by camp leadership. During the week, the only road accessible to personal vehicles is Griswold Lane.

MULTI-CAMP PROGRAMS & TRANSPORT

Unless part of a published and prepared, shared program at the Reservation, campers should remain on the Hidden Valley side of the reservation. Reminder: the "Bell Highway" (Griswold Ln.) is for vehicle use only, not hikers (safety first)!

HIKING AROUND GSR

GSR has over 3,000 acres in the Belknap Mountain Range, with beautiful hiking trails of varying lengths and difficulty. We encourage units to hike and explore! However, you MUST file a trip plan at the camp administration building. This is crucial for accountability.

QUIET HOURS

A Scout is Courteous. **Quiet hours are from 10:00pm – 7:00am**. Taps are at 10:00 pm each evening Reservation-wide. These hours are in effect both in the main camp and in the backcountry. There should be no loud noises or other noisy events to disturb others. **All Scouts should remain in the campsite until Reveille.** All is quiet. Leaders are responsible for their unit's conduct. If your Troop plays Reveille or Taps, it must be sounded at 7am and 10 pm, respectively, with no variance.

CPAP/POWER

In the event an adult leader requires power for a CPAP machine, or something similar, please consult the Camp Leadership prior to your arrival as GSR may be able to assist.

CAMPSITE INSPECTIONS

At some time during the morning, a member of the Commissioner Staff will visit and inspect your campsite and record comments on the Daily Campsite Inspection Sheet that you will have posted on your bulletin board. The intent is to aid you in keeping a safe and clean campsite, not to "nit-pick" your standards of "camp-keeping".

CAMPER DEPARTURE & DISMISSAL

In the event of a camper leaving prior to the end of the week, the Unit MUST provide that information before or at the time of Check-In. When possible, please notify the camp 24 hours prior, so various paperwork can be gathered. The Scout, accompanied by an adult leader, will meet the individual at the camp's administration building. For campers to be released or picked up, permission must be indicated on the medical form and signed by the parent. At the time of departure, an in-camp adult leader must be present to verify all records and that all adults involved are approved.

SIGNING IN & OUT

Any time an individual, youth or adult, leaves the property during the week, they must sign in and out at the camp's administration building.

VISITORS - RIGHTS AND ACCESS

Parents, relatives, and friends are welcome on Sunday from 1:00pm - 4:00pm. All visitors, other than Sundays, must sign in at the Administration Building. Visitors are not allowed to stay overnight unless they are currently registered with a Unit, must have valid medical form, and have paid for their attendance.

ELIGIBILITY

GSR resident camp programs are open only to paid, registered campers and registered leaders of approved age brackets invited to any given program. Other guests will need permission of the Reservation Director regardless of any potential relation to eligible people attending camp. Conservation Easement guests visiting the property – who are not BSA-registered – may be restricted from areas where registered youth, adults and staff are located.

COUNCIL KNIFE POLICY

Knives may be used around camp, as warranted. Proper ax-yards and Totin' Chip rules should be followed. Proper use and care will be regulated by the unit leadership; however, the camp staff has the right and responsibility to intervene should they witness any unsafe or prohibited actions.

EMERGENCIES IN CAMP

The camp staff has undergone extensive training to prepare for any emergency that might arise in camp. The camp has emergency phone numbers posted near all phones; radio communication throughout the reservation; a written agreement with the local rescue squad and the local hospital; fire equipment and first aid materials and a working relationship with the local Police, Fire and Sheriff Departments.

During an emergency, your responsibility is for YOUR Troop / Crew. Let the camp staff handle the emergency.

In the event of a major camp incident during your week, please discourage people from calling the camp. Those directly involved will be cared for and their families will be notified immediately. All Unit Leaders will quickly be informed and can communicate with families.

EMERGENCY SIRENS / SIGNALS GATHERING ALARM: When you hear a swooping siren, report to:

Hidden Valley: Upper Parade Field Camp Bell: Lower Parade Field

NON-GATHERING ALARM: When you hear single repeating tones, **report to the nearest Program Area**. Note: In the event another method of alarm is used to notify you, follow the directions of the Camp Staff.

ALL CLEAR: Three long and distinctive blasts of the siren. Return to regular camp operations.

EARTHQUAKE

First check your surroundings for dangerous situations.

Avoid hazards such as falling debris, fallen utility lines, or cracked water/gas pipes Proceed immediately to an open area free of hazards; Vacate buildings; Stay away from glass windows/doors. Following the earthquake, units assemble as directed; take attendance; send leader to staff member with a two-way radio.

FIRE or FLOOD

Mobilize troops to a safe area. Send someone to the Camp Office and report the location of the fire or flood. In the event of fire, no Units are to fight the fire in any way. In the event of a flood, always keep safe and together. Res. Director, Camp Director and Rangers will spearhead operations. Evacuation, if required, will be led by local authorities.

ACTIVE SHOOTER OR THREAT TO SAFETY

Notify the Administration Building immediately (use radio or phone, as needed). If in the vicinity of the threat: RUN – HIDE – FIGHT.

Law Enforcement, Reservation Director, Camp Director, and Rangers will spearhead operations. Be patient; the event could last a while.

LOST BATHER OR BOATER

Upon signal, report as called and check attendance. Send a junior leader to a staff member and report attendance. Remain as directed until all clear is given.

LOST PERSON

Report the situation to the Camp Office at once! Res. Director, Camp Director and Rangers will spearhead operations.

PERSONAL ACCIDENT

Give immediate first aid. Report an accident to the Camp Office. The Health Officer will administer further first aid and/or make contacts for needed assistance.

12 2024 LEADER'S GUIDE GSR - DWC

SEVERE WEATHER / STORM

Check the daily weather report in the Camp Office, from Commissioners or at meals. Commissioners will alert unit leaders to impending weather conditions and procedures to follow. Whenever a severe storm occurs, everyone in camp should move into the closest secure building: [e.g.: Gilbert Dining Hall, Carter Lodge, Main Lodge, STEM Pavilion, Shower Houses, Latrines]. Avoid wide-open areas (e.g.: parking lots, parade fields, etc.) in an electrical or windy storm and avoid ground contact.

LIMITATIONS DUE TO EXTREME WEATHER

Always notify the Camp Staff if you wish to cancel an activity. We will help create a safe alternative for you. At least let us know where you are. If your Troop does not show up, we are uncertain of your whereabouts and unable to know if you are in need.

AQUATICS: All waterfront activities will be suspended under the direction of the waterfront director, or their designate at the signs of impending thunder and lightning storms. All campers, volunteers and staff will leave the waterfront safely under the direction of the staff. The director will open aquatic program activities when deemed safe.

BOATING, SAILING AND KAYAKING: All boating, sailing and kayaking activities will be suspended under the discretion of the waterfront director or staff leader in charge due to pending lighting storms, unsafe winds and waves. Campers and volunteers will follow the directions of the staff member in charge to bring boats ashore. Program will reopen when the staff leader feels conditions are safe.

COPE AND CLIMBING TOWER: At the direction of the COPE director the climbing tower and high and low elements will be evacuated pending severe electrical and lightning storm. Participants will follow the direction of the staff in charge. Program will reopen when deemed safe by the staff member in charge.

HIKING AND OUTPOST CAMPING: Weather conditions will be checked prior to starting the trip. Seek shelter from high points during electrical and lightning storms. Be aware of dangerous dead trees and branches during high wind alerts when picking campsites.

HORSEBACK RIDING: Follow the direction of the lead staff person during high wind and / or electrical and lightning storms. Dismount horses and follow the directions of the staff for care of the horses. Rides will be suspended by the staff leader if weather conditions will not allow a safe journey. Program will reopen when the staff members – in consultation with administration – determine those conditions are safe.

OTHER HAZARDOUS WEATHER CONDITIONS

Special consideration must be given to atmospheric conditions that may affect campers and staff. You will be alerted to any changes in schedule and program when the following conditions exist:

EXTREME TEMPERATURES OR HIGH HUMIDITY

Strenuous activities will be suspended and extra time at the waterfront will be made available.

SMOG ALERT

Those with breathing difficulties will be advised to subdue their activity levels.

SEVERE WEATHER WARNINGS:

Administration staff will monitor weather warnings. Commissioner staff will advise leaders. Remain out of 'open areas' during electrical storms.

POWER LINES DOWN

Keep all people at least 50 feet from the wire. Call or send two runners to the Administration Building to report the incident and location. Do not touch the wires with or without assistance from another object. If injury has resulted, do not move the person until the wire can be safely moved away from the person.

Griswold Scout Reservation covers roughly 3,500 acres and offers a wide range of exciting adventures including the opportunity to observe many types of birds, fish, and wildlife. Throughout camp you will see numerous animals especially

13 2024 LEADER'S GUIDE GSR - DWC squirrels, chipmunks, and common birds. Undoubtedly the opportunity to observe a raccoon, turkey, deer, moose, bear, or great blue heron will provide lifetime memories.

Animals often will be an exciting part of your adventures. Seeing them in their natural habitat is always a pleasure, but it is wise to remember that they are the permanent residents of the camp while you are the visitor. Treat them with respect, give them enough space so they will not feel threatened by your presence, and they will seldom present a threat to your safety. When an animal feels frightened, threatened, or trapped, it may fight for its life by attacking, scratching, and biting. In the event you are injured, seek help quickly as a doctor can best determine whether treatments will be necessary.

Avoidance of most wildlife can be summed up in one word: FOOD. If an animal doesn't find abundant food (or anything which, to them, smells curious like food does), it will move on. Most conflicts between people and wildlife are linked to careless handling of food or garbage. Learn to live responsibly with wildlife...in a way which also safeguards those around you now and tomorrow.

Young wildlife sometimes will stray from their parents and appear to be lost or abandoned. In most cases, however, the parents know where the youngster is. Taking in apparently lost or abandoned young usually does more harm than good. Wild animals are best left in the wild. If the animal is sick or injured, notify the camp ranger.

GENERAL WILDLIFE & HABITAT STEWARDSHIP

- Hike on designated trails only
- Keep a clean campsite
- Keep food and items with scent out of your tent
- Never approach or follow wild animals
- Avoid aggressive behavior
 - o Walking directly towards an animal
 - o Following an animal that has chosen to leave or circling or standing around an animal
- Do not feed wild animals
- Don't mistake a passive animal as a sign of safety
- Never tease or attempt to pick up wildlife
- Leave young animals alone; a protective mother is usually nearby
- Stay away from dead animals
- Notify the Camp Rangers, Camp Directors or Reservation Director of any animals acting strangely

Wild animals and insects can also transmit diseases. If anyone in the unit is bitten by an animal or has a suspicious bug bite. Please go to the nurse as soon as possible.

FOR ADDITIONAL INFORMATION OR ASSISTANCE CONTACT YOUR RESERVATION DIRECTOR OR RANGER.

MISSING HOME

Studies have shown that as many as 83% of campers between the ages of 8 and 16 will become homesick during some point of their stay at camp. Homesickness can take many forms and includes (but isn't limited to) headaches or sore throats, not eating, or crying. It is important for adult leaders to Be Prepared for the possibility of one of their Scouts becoming homesick. (It is also important to remember the 'homesick parent' syndrome... most often seen with 1st Year campers away from home for the first time. Don't let the parents get clingy!)

The parents and Unit Leader can and should prevent most homesickness problems BEFORE arriving in camp. Camp is an immersion experience designed to build self-reliance...not to be feared or given 'opt-out' strategies.

BEFORE CAMP

- Have parents read carefully the section on Missing Home in the Leader Guide.
- First and Second year scouts are the most likely to miss home during the week. Try to include them on at least two or three weekend camping trips before coming to camp. Not only does this provide scouts with the valuable experience of being away from home and camping, but it also allows them to get to know those in their troop better.
- Provide time during meetings for scouts to discuss what camp is like with peers and troop leaders.
- Encourage parents to calmly reassure their Scout, and to discuss camp with them ahead of time. Remind parents not to offer sentiments like "honey, if you don't like camp, you can always call us, and we'll come get you." Educate all parents (especially) and youth that calling home from camp will not happen.

DURING CAMP

- First and foremost, we are always happy to help with scouts who are missing home, but we will not interfere until a Unit Leader asks us. FEEL FREE TO ASK! There are many trained staff that deal with homesickness from week to week who are glad to help. Be patient!
- Separate missing home campers! Missing Home is contagious! Scouts can feed off each other's misery. For this reason, keeping missing home scouts separate from other missing home scouts is important! At the same time, it is important to make sure that missing home scouts have friends around them who can help keep their minds off being upset.
- Try to discover exactly what is bothering your scout. Children can miss home for various reasons including missing their parents, not liking the food, being picked on, not sleeping well, etc. Once you discover exactly what is bothering your scout you can work to fix it! The solution most often does NOT involve 'giving them what they want.' Consult the camp staff for assistance/advice.
- Slow times can be the toughest for missing home campers. They tend to focus on missing home and this can make it worse. Try to keep your scouts busy or focused on other things throughout the day. Set goals for activities later that day/night or in the subsequent days to come.
- Don't make promises that you can't, won't or shouldn't keep! This will only compound the problem. Don't offer bribes to scouts for staying in camp, this sends the wrong message to children. The real reward should be the pride and confidence of surviving the week. Also please consult the staff BEFORE using the phone for any missing home "emergency!"
- Be sure not to berate or tease Scouts for missing home. These are legitimate emotions and must be respected as such!
- In most cases, Tuesday and Wednesday are the most 'missing home-prone' days at camp for a young Scout. Be sure to keep them active and looking forward to the many activities yet to come.

YOUTH PROTECTION

Youth Protection Training is required to be current for all adults present at any BSA activity. Written proof is necessary. **GSR holds each unit responsible for only allowing currently certified people to participate in activities.** These policies have been adopted by the BSA to provide security for the youth in our program. In addition, they serve to protect adult leadership from situations in which they are vulnerable to allegations of abuse.

TWO-DEEP LEADERSHIP

No 18+ adult (regardless of gender) may ever be alone with one youth 18- (regardless of gender) unless 'suitable conditions apply.' A 'checks-and-balances' must exist for 'gray area' scenarios (e.g.: SM Conferences, etc.).

NO ONE-TO-ONE CONTACT

No adult may ever contact a youth unless part of an above-board, monitored program (including digital media). All activities must be explained clearly, properly administered and evaluated for having complied with YPT.

AGE-APPROPRIATE PROGRAMS & SEPARATE ACCOMMODATIONS

All bathing, showering, sleeping, and changing must be separate between those over/under 18 and by gender. Youth should only tent with others who are within two years of their own.

BUDDY SYSTEM

Buddies should be within two years of each other and be comfortable with the selection of the buddy.

PRIVACY

Each member (adult & youth) is entitled to their privacy. No intrusions are allowed without permission.

INAPPROPRIATE USE OF CAMERAS, IMAGING OR DIGITAL DEVICES PROHIBITED

Use of these devices is restricted to 'above-board' activities and locations regardless of age or gender.

NO SECRET ORGANIZATIONS

All BSA activities are mandated to follow Adult Association and Guide to Safe Scouting parameters.

YOUTH LEADERSHIP MONITORED BY ADULT LEADERS

Adults will always monitor and guide youth leadership techniques to ensure BSA policies are followed.

PROPER DISCIPLINE

As part of positive character development, all discipline in Scouting must serve as a teachable moment. At no time is discipline administered on the premise that the person will "learn their lesson the hard way."

PROPER CLOTHING & EQUIPMENT

Skinny-dipping, flashing, and streaking are prohibited. All clothing and gear must meet Guide to Safe Scouting parameters and be free of un-Scout like logos, slogans, etc.

HAZING

Physical initiations and hazing actions are never permitted at any Scout activity.

NO BULLYING

Verbal, physical, or cyber-bullying are prohibited in Scouting.

EACH MEMBER MUST HAVE RESPONSIBILITY

Each youth and adult agree to zero tolerance for abuse in the program and to report suspected cases of abuse.

REPORTING VIOLATIONS OF YOUTH PROTECTION

If you have reason to believe any of the BSA's Youth Protection policies, including those described within Scouting's Barriers to Abuse have been violated and that a youth was put at risk you must notify the Scouts First Helpline, make a report, notify the Reservation Director, and notify the local Scout Executive so that he/she may take appropriate action for the safety of our Scouts. Discuss allegations or reports of abuse only with proper authorities, the Scout Executive, and the Scouts First Helpline. This will help prevent rumors, speculation, and misinformation from being disseminated.

Scouts First Helpline – 1-844-SCOUTS1 or 1-844-726-8871

PREVENTING UNAUTHORIZED INTRUDERS

Camp staff and volunteer leaders play a primary role in preventing the intrusion of unauthorized volunteers or guests at camp. The following procedures will be implemented at camp to prevent intrusions of unauthorized visitors from escalating to youth protection issues.

- All leaders and campers are instructed to wear the identification wristband (or identification card) supplied to them upon arrival. Camp staff are identified with appropriate staff uniforms.
- Leaders will be instructed to "check in" at their campsites throughout the day. All troops will be encouraged to have a leader remain in the campsite whenever possible.
- All "mobile" staff members (Commissioners, Rangers, etc.) will be trained to watch for unauthorized visitors while traveling throughout camp.
- The buddy system will be emphasized to all Scouts and leaders during welcoming announcements on Sunday night and at the Sunday morning leader meeting. All staff members are instructed to question Scouts who are traveling in camp without a buddy and instruct them to return to wherever an appropriate buddy can be located.
- Camp taps are at 10:00 pm nightly. After taps, camp management will tour the camp looking for anything out of the ordinary.

The following procedures will be shared with staff during staff training, with leaders at Sunday roundtables, and with SPLS:

- All visitors must report to the camp office to sign in and out. The Camp Director monitors this book.
- If an unauthorized visitor is suspected, notify the nearest program area or volunteer leader. All program area directors are aware of the best communication methods available. The program area director should report the suspected intrusion to the camp office. Do not allow the suspected intruder to roam free without supervision / monitoring.
- The Camp Director will proceed to the area with another member of the camp staff to question the suspected intruder.
- If the suspected intruder flees, the Management Staff will determine the best course of action moving forward.
- Program areas should continue as usual unless the Camp Director determines the situation warrants a return of all Scouts and leaders to their campsites. If so, the camp will implement the Lost Camper Emergency procedures.
- The Scout Executive will be notified. An assessment of the situation is made and, if warranted, the local law enforcement agency is notified.

HEALTH AND SAFETY

VERIFICATION OF NO-SHOWS

May 31st is the deadline for unit roster submissions. Arrival day in camp will verify this roster. During check-in, if someone does not show up, units must notify the Camp Leadership immediately. The Unit must attempt to reach the missing people immediately. If any missing person has not arrived or has not been heard from by the first meal after arrival time, the unit and the Camp Leadership must meet and make a shared plan for how to determine an action-plan. Accountability is essential for verification of no-shows.

IDENTIFICATION / WRISTBANDS

Your Troop / Crew will provide a camp attendance roster along with other necessary paperwork by May 31. During your check-in, your Unit will need to confirm your roster with your tour guide who will then issue wristbands based on campers present. These are to be worn on the right (i.e.: not left) wrist and must stay on for the entire week. (Visitor badges are worn on the outermost garment on the front torso (not on the belt or hat). Each person, whether Scout / Venturer or adult, will receive one wristband for the entire week. Please keep the color of the wristband intact or it will become invalid!

Wristbands serve two purposes in camp. The first purpose is safety and security. If you have a wristband on, all know that you belong in camp. If people come to camp and do not have wristbands, we all share in the duty to find out why they are in camp. The second purpose of the wristbands is they serve as a meal ticket for the entire week. Wristbands are checked as Units enter the Dining Hall during meals. When it is time for your Unit to change leadership roles in the middle of the week, the identification tag must be exchanged with the incoming leader and/or left in your Unit's mailbox. This helps us monitor people coming in and out of camp, as all visitors and leaders must also sign in and out.

If wristbands break, please get them exchanged for new ones ASAP. Bring the broken wristband with you to exchange for a new one. Remember, all visitors must always check in and out of camp.

OTHER FORMS OF IDENTIFICATION

There are several approved methods of identification at Griswold Scout Reservation. These include:

- Wristband, with the correct color of the week, worn on 'right' wrist
- GSR Staff Uniform
- GSR CIT Uniform
- Easter Seals Staff Uniform (Easter Seal campers have a staff member as ID)
- Vendor with Vendor ID (e.g.: Coca Cola driver at the Trading Post, etc.)
- Special wristband for special occasion (would be announced in camp)

Food and Dining Services

GSR will follow all policies and procedures outlined by the CDC, NH DHHS, and DWC committees.

At camp, all units have the option of eating in the dining hall or in their campsite. Any unit that wishes to cook in their campsite will be provided with cooking equipment, a stove, and fuel during the week. Any unit cooking in-site may have changes made to their daily schedule to account for cooking times.

We will do our best to accommodate any pack-out meal requests. If your Troop / Crew would like a meal in the backcountry, or a meal at the campsite, simply submit a pack-out meal request form no later than your two-week pre-camp program planning meeting. We will not be able to accommodate your needs after that time.

FOOD ALLERGIES

Griswold Scout Reservation and Fresh Picks Cafe work collaboratively to provide food service in all Daniel Webster Council camps. Many special diets can be assisted or handled by Fresh Picks Cafe (especially with advanced notice delays will occur if notified upon arrival). Occasionally, the camper will need to supply their own food and GSR will store these items for you.

Any member within your unit with a dietary restriction / matter should plan to meet the Chef face-to-face during your Sunday Dining Hall orientation. Notify the Dining Hall Director of the need for this meeting upon arrival.

We are committed to doing our best for each camper who comes to Griswold Scout Reservation. We are quite familiar with most common food allergies already! Every attempt will be made to review the ingredient and menu labels to formulate a plan which ensures proper management of the person's special needs. Persons with food allergies should introduce themselves during their Dining Hall Orientation on arrival day.

Campsite cooking is available at Hidden Valley!

CAMPSITE COOKING EQUIPMENT (PROVIDED BY GSR)					
UTENSIL KIT 3 Knives, Ladle, Serving Spoon, Slotted Spoon, Peeler, Tongs, Pot-Tongs, Spatula	Cutting Board Water Buffalo Pitcher Sponge	Griddle Bake Box 2 Propane Tanks 2 Camp Stoves			
COOK KIT Large Pot/Lid, Medium Pot/Lid, Small Pot/Lid, Teapot/Lid, Baking Pan, Frying Pan, 2 Pan Handles, 4 Plates, 4 Cups,	2 Hot Mitts Can Opener Galvanized Bucket Grill Brush 2 Wash Buckets Sparker Soap, Sanitizing Tablets, Cooking Oil				

THE TROOP MAY CONSIDER BRINGING:

Copy of Leaders Guide/Program Guide Blue Cards (Only for Old Partials) First Aid Kit American Flag Troop Flag on A Pole Patrol Flags Lantern, Fuel (No Kerosene) Advancement Chart Scout Requirement Book Extra Advancement Books Lockable Cash Box Matches Lawn Chairs Other Special Camping Gear Rope Binders Twine Axes Saws (NOT CHAINSAWS) Special Menu Items Song & Skit Books

THE FOLLOWING IS AVAILABLE IN THE QUARTERMASTER STORE:

Tarps (usually two per site) Patrol Boxes Cook Kits Chef Kits Other Cooking Gear Axes Saws Griddles Latrine & Shower Cleaning Equipment Toilet Paper Brooms Trash Bags Fun Conversations with the Commissioners

As a reminder, do not bring any outside firewood. GSR has been fighting various invasive species over the past few years!

TRADING POST

The Trading Post stocks various GSR souvenirs, including patches, hats, shirts, etc. The Trading Post carries various basic camping gear like flashlights, batteries, and knives. The Trading Post is most well-known for its large assortment of snacks, candy, cold drinks, and ice cream!

We recommend adult leaders help Scouts budget and manage their finances, as budgeting and personal management are values every Scout should learn. The Trading Post will be open on Sunday arrival for parents and family members!

COUNSELOR IN TRAINING

WHAT IS IT LIKE TO BE ON GSR STAFF? NOW YOU CAN FIND OUT!

Want to learn the magic that goes on behind the scenes? Want to learn and advance your leadership skills? If you have Scouts or Venturers who will be 14 or 15 this summer, consider sending them to be a part of the GSR CIT Program! Have them choose one of the four, two-week CIT sessions. The weeks must be concurrent! However, we do not recommend they serve at the same time your unit is at camp.

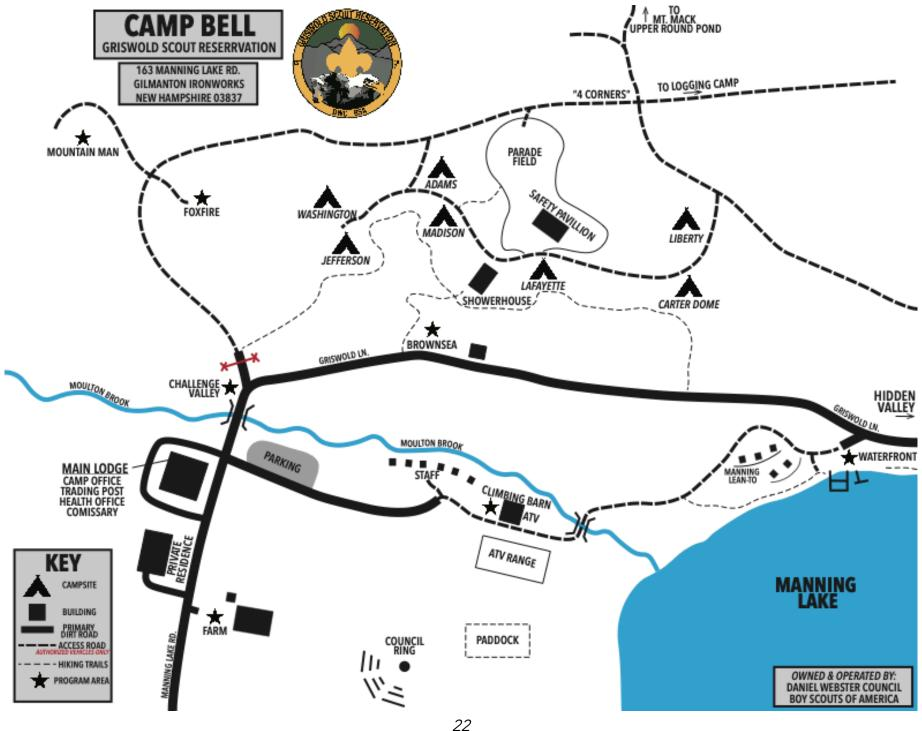
During their first week, participants will experience, assist, and observe in ten different program areas across GSR (five at Camp Bell, five at Hidden Valley) as well as receive some training in the evenings after dinner. In the CIT's second week, they are assigned to one specific area where he/she will 'practice teaching' and see whether becoming a future staff member is right for them!

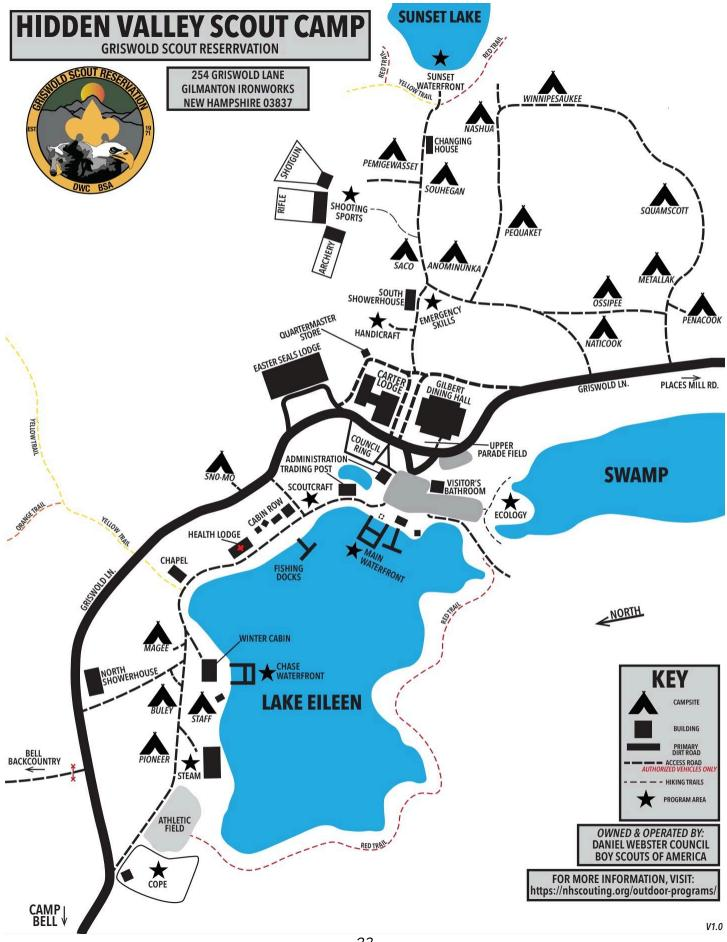
Over the age of 16? Consider joining our staff! GSR is always looking for qualified, enthusiastic individuals of all ages to join our staff! No Scouting experience required!

PROVISIONAL CAMPING

Haven't had enough of GSR? We don't blame you! Come to camp without your unit! Earn more merit badges, do more programs, and do everything you would do with your unit! Camp and make friends with Scouts from across New England! The fun does not end! The Provisional Troop has a Provisional Scoutmaster and experienced adult leadership by trained members of the GSR staff.

Remember, you don't need to come with your unit to be a Provisional Camper. Many campers are from units who don't attend Hidden Valley Scout Camp during the summer but wish to attend a camp with a great program and a quality staff.





23 2024 LEADER'S GUIDE GSR - DWC